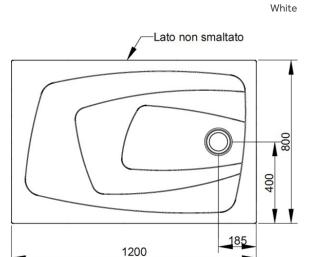
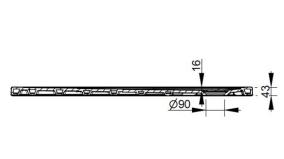
DOP-No 14527 Cod. D123601



Ultra thin H. 4 cm. Suitable for floor standing or floor recessed installation. Anti-slip pattern. Waste towards right. To be completed with syphon-waste to be separately ordered.

	Colour	White			
	Width (mm)	1200			
	Depth (mm)	800			
	Height (mm)	43			
	Weight (Kg)	41,4			
	Installation	floor recessed and floor standing installation			
	Installation note: instructions at following page				
	available colours:				





UGG

White

Concrete

Grey

Matt

White

Antique

Pink

NOT PROVIDED FIXINGS / ACCESSORIES / SPARE

(* Mandatory)

Matt

Black

Sky Blue



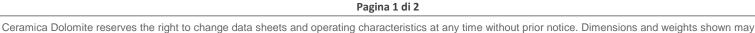


Syphon-waste 90 mm. ceramic plated



V100801

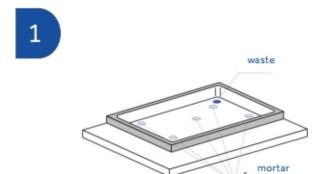
Cover for waste V1002 ceramic plated



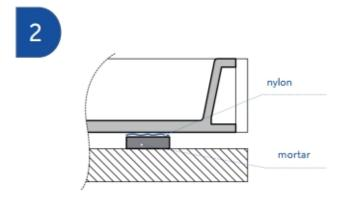
differ slightly from the actual pieces, as a result of the tolerance intrinsic to the ceramic material and its manufacturing process.



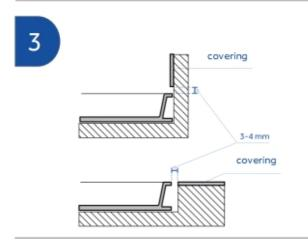
ASSEMBLY INSTRUCTIONS



Position the waste according to the existing drain hole and according to the position in the bathroom. Supporting points should be made using low water mortar alongside the corners as well as the centre.

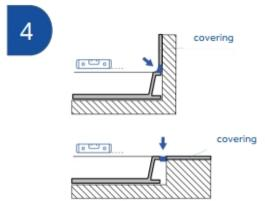


We advice you to use a nylon or paper sheet to avoid that mortar could glue to ceramic.



Position the shower tray paying attention to the thickness of the covering (or to the floor thickness in case of recessed installation) and leaving a gap of 3-4 mm.

Covering should not weigh on the shower tray edge: in case of building setting-up it could cause breakes.



Verify the right horizontal positioning by means of a spirit level.

Complete installation by sealing with white, antimould silicon or elastic mortar.

Pagina 2 di 2