

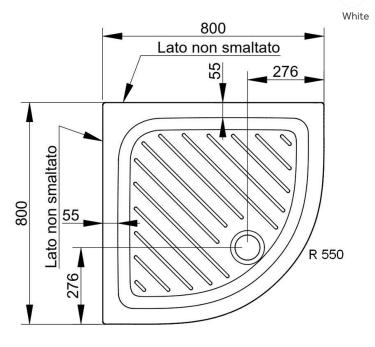
Cod. D130701 DOP-No 14527



Ceramic shower tray, H mm. 70, suitable for corner installation; with antislip pattern; to be completed with syphon-waste to be separately ordered. Waste towards front in the middle

Colour	White	
Width (mm)	800	
Depth (mm)	800	
Height (mm)	70	
Weight (Kg)	32,6	
Installation	floor standing installation	
Installation note: instructions at following page		

available colours:





## NOT PROVIDED FIXINGS / ACCESSORIES / SPARE PARTS

(\* Mandatory)



#### V1001CR

Syphon-waste 90 mm. for shower trays, chrome plated



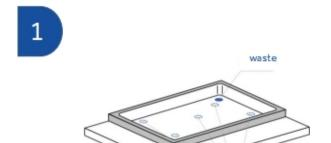
### V1007CR

Cover for waste V1001CR chrome plated

# Pagina 1 di 2

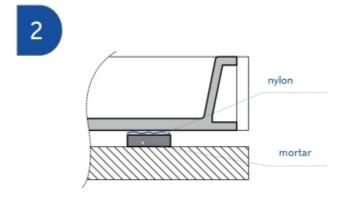


#### **ASSEMBLY INSTRUCTIONS**

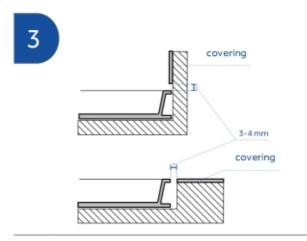


mortar

Position the waste according to the existing drain hole and according to the position in the bathroom. Supporting points should be made using low water mortar alongside the corners as well as the centre.

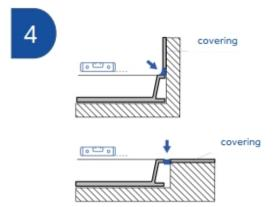


We advice you to use a nylon or paper sheet to avoid that mortar could glue to ceramic.



Position the shower tray paying attention to the thickness of the covering (or to the floor thickness in case of recessed installation) and leaving a gap of 3-4 mm.

Covering should not weigh on the shower tray edge: in case of building setting-up it could cause breakes.



Verify the right horizontal positioning by means of a spirit level.

Complete installation by sealing with white, antimould silicon or elastic mortar.

Pagina 2 di 2