White **DOP-No 14688** Cod. D431701



Wall mounted basin with overflow and central taphole; for assembly alone with syphon. To be installed with compatible fixings according to wall type.

| Width mm) | 450 |
|---------------|--------------|
| Depth (mm) | 350 |
| Height mm) | 165 |
| Weight Kg) | 11,80 |
| Overflow hole | Sì |
| Tap Holes | One-hole |
| Installation | wall mounted |





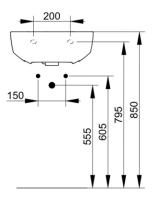


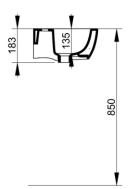


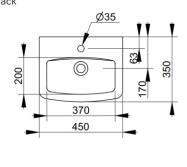












NOT PROVIDED FIXINGS / ACCESSORIES / SPARE PARTS

(* Mandatory)











V3021CR

Push button pop-up waste, with overflow, chrome plated

V303081

Design syphon for basin

V3030CR

Design syphon for basin

F303199

Fixation set for basin.

Updated: 19/09/2023